



# Quinta - Diversely combinable

### Recessed spotlight with darklight lens

Real team players: Quinta recessed spotlights go just as well with Quintessence or Atrium downlights as Eclipse or Uniscan spotlights. Quinta has the same mounting rings in sizes 3 to 8 as the downlights and the same darklight lenses as the spotlights, thus providing quality of light and visual comfort at the highest levels. In this way, ceiling-integrated general lighting, accent lighting and wall-washing can be elegantly realized throughout, for example in lobbies or in the café of a museum. The

interchangeable darklight optics and matching accessories make Quinta extremely versatile. They simultaneously achieve a reduced, minimalist ceiling appearance – "light instead of luminaires". Upto-date connectivity is a matter of course, including wireless control via Casambi Bluetooth as an option.

## **Quinta** Recessed spotlights



Structure and characteristics
The features described here are typical of products in this range. Special versions may offer additional or varying features. A comprehensive description of the features of individual products can be found on our website. can be found on our website.

## 1 ERCO lenses

- Made of optical polymer
  Darklight lenses: narrow spot, spot,
  flood, wide flood or extra wide flood
  Spherolit lenses: oval flood, oval
  wide flood or wallwash

### 2 ERCO LED module

- High-power LEDs: warm white (2700K or 3000K) or neutral white (3500K or 4000K)
- Collimating lens made of optical

- 3 Lens unit and cover White (RAL9002) or black

- 4 Mounting ring
  Covered mounting detail
  Fixing for ceiling thicknesses of 1-25mm (size 3-4) or 1-30mm (size 5-8)
- Polymer, white For flush mounting: mounting ring to be ordered separately, fixing for ceiling thicknesses of 12.5–25mm

- 5 HousingCast aluminium, designed as heat
- 0°-30° tilt, 360° rotation Fixing ring: polymer, black

6 Control gearSwitchable, 0-10V dimmable or Casambi Bluetooth

### Variants on request

Cover, lens unit and mounting ring: 10,000 further colors

Please contact your ERCO consultant.



Design and application: www.erco.com/quinta-r

### **Quinta** Recessed spotlights



Darklight technology The darklight lens not only creates a magical impression with just one light point. It also features precise, uniform light distributions, wide flexibility in the selection of beam characteristics and state of the art efficiency.



Cover as design element

Quinta can be customised according to individual requirements and used as a ceiling-integrated design element. In addition to black and white, over 10,000 housing colors can selected from.



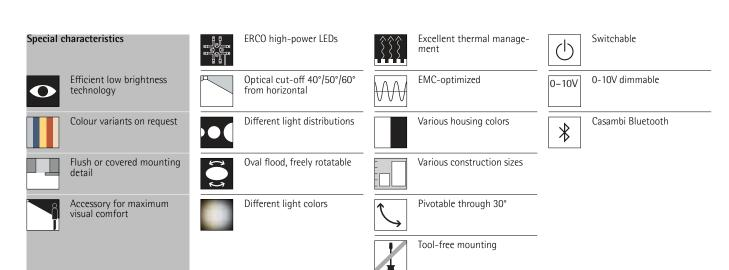
Covered or flush mounting detail As standard, all recessed lumi-

naires have overlapping installation details. Flush mounting rings are available as accessories.



Flexibility of design thanks to accessories

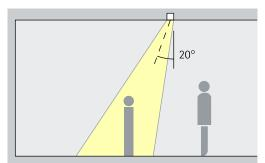
Filters can be used to adjust the colour temperature. Snoots and honeycomb louvers increase visual comfort. You can model the spectrum and light distribution with filters or soft focus lenses.



## Quinta Recessed spotlights - Luminaire arrangement

## Recessed spotlights

Narrow spot, Spot, Flood

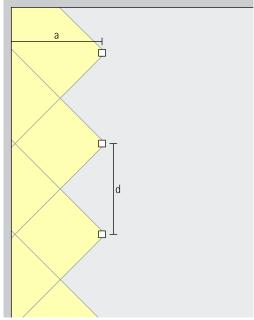


Accentuation Quinta recessed spotlights effectively accentuate works of art, merchandise and architectural details. The ideal angle of tilt  $(\alpha)$  for this is around 30°. The object is modeled without distorting the effect as a result of excessive shadowing. It also prevents shadows cast by the observer.

Arrangement:  $\alpha = 30^{\circ}$ 

# Recessed floodlights Wide flood, Extra wide flood, Oval

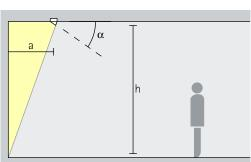
wide flood, Oval flood



Washlighting The ideal angle of tilt ( $\alpha$ ) for floodlighting objects with a long, square shape, e.g. pictures, sculptures or merchandise displays, is around

Arrangement:  $\alpha = 30^{\circ}$ 

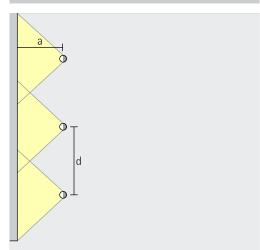
### Recessed lens wallwashers Wallwash



Wallwashing For uniform vertical lighting, the distance to the wall (a) of Quinta lens wallwashers should be around one third of the room height (h). This results in an angle of tilt  $(\alpha)$  of around 30°.

Arrangement:  $a = 1/3 \times h$  or  $\alpha =$ 

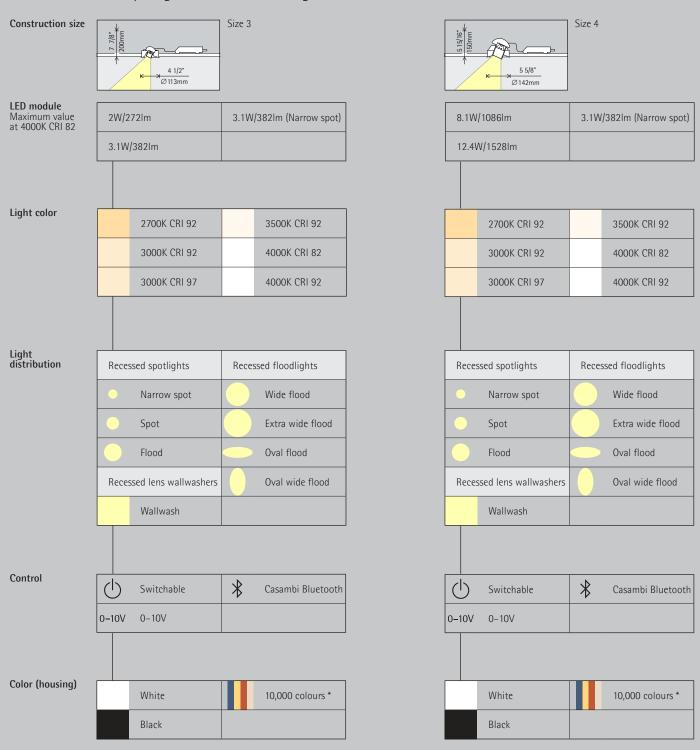
For good longitudinal uniformity, the spacing (d) of Quinta lens wallwashers may be up to 1.2 times



# the distance to the wall (a). Arrangement: d ≤ 1.2 x a

Optimal wall distances and luminaire spacing values for individual products are specified in the product data sheets.

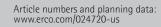
# Quinta Recessed spotlights, recessed floodlights, recessed wallwashers



### Accessories

Lenses		Snoot		Ultra airtight I.C. box
Filter	000	Junction box		Mounting ring
Lens Units		Flexible metal conduit	0	Cover ring
Honeycomb anti-glare screen	d <u>wb</u>	Plaster frame		





Design and application: www.erco.com/quinta-r/en\_us



<sup>\*</sup> available on request

