

Quintessence round – The system solution for excellent visual comfort

Large luminaire spacing, high uniformity and excellent visual comfort

Quintessence sets standards in terms of visual comfort, efficiency and quality of light for recessed luminaires. The product range consists of downlights, lens wall-washers and directional spotlights. Characteristic of Quintessence downlights and lens wallwashers are their good glare control and high uniformity of illumination. The 90° beam angle and a 40° shielding angle allow wide luminaire spacing for efficient general lighting.

Quintessence round Recessed luminaires



Structure and characteristics
The features described here are typical of products in this range. Special versions may offer additional or varying features. A comprehensive description of the features of individual products can be found on our website

1 ERCO low brightness reflector

- Downlight: cut-off angle 40° from horizontal
- Polymer, aluminum vaporized, specular

- Wallwasher reflector Cut-off angle 80° from horizontal Polymer, aluminum vaporized, specu-

- 2 ERCO LED module
 High-power LEDs: warm white (2700K or 3000K) or neutral white
- (3500K or 4000K) Directional luminaire with collimating lens made of optical polymer

3 Diffuser or lens

- Made of optical polymer Diffuser lens, wide flood, extra wide
- flood or lens system, wallwash Directional luminaire with Spherolit lens narrow spot, spot or flood

4 Mounting ring

- Covered mounting detail
 Fixing for ceiling thicknesses of
 1-25mm (size 3-4) or 1-30mm (size
 5-7)
 Polymer, white
- For flush mounting: mounting ring to be ordered separately, fixing for ceiling thicknesses of 1/2" - 1" / 12.5–25mm

- 5 HousingCast aluminum, designed as heat
- Rotatable through 360°

- Fixing ring: polymer, black Fixing of the beam direction Directional luminaire: 0°-30° tilt. Lockable angles of tilt and rotation

6 Control gear
 Switchable, trailing edge dimmable or 0-10V dimmable
 Trailing edge dimmable version:
 Operation at 120V: Dimming with

external dimmers possible

- Variants on request
 Reflector: coated matt gold, matt silver or matt champagne Mounting ring: 10,000 further colors Control: Lutron

Please contact your ERCO consultant.



Design and application: www.erco.com/quintessence-round

Quintessence round Recessed luminaires



Very high visual comfort
The low brightness reflector combines maximum visual comfort with an optimum light output ratio.

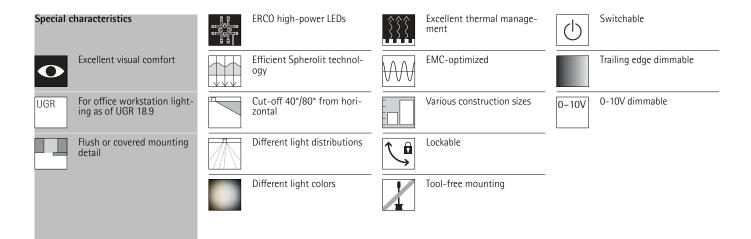


Suitable for office workstations ERCO develops luminaires with the specifications of good glare control and high visual comfort. UGR values are used as support for purely norm-referenced lighting. With downlights though this should not be carried out using 'blanket' values, but should be implemented according to the individual arrangement of luminaires in the room.



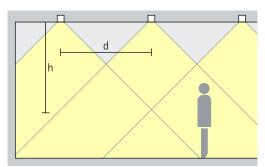


Covered or flush mounting detail As standard, all recessed luminaires have overlapping installation details. Flush mounting rings are available as accessories.



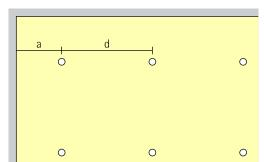
Quintessence round Recessed luminaires – Luminaire arrangement

Downlights Wide flood, Extra wide flood



General lightingFor uniform ambient lighting with high visual comfort, the spacing (d) between two Quintessence downlights may be up to approximately 1.5 times the height (h) of the luminaire above the working plane.

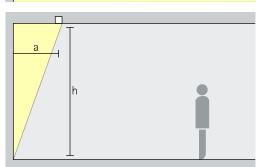
Arrangement: $d \le 1.5 \times h$



The wall offset should be half the luminaire spacing.

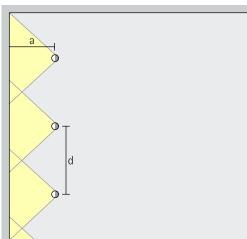
Arrangement: a = d / 2





Wallwashing For uniform vertical illuminance, the distance (a) of Quintessence lens wallwashers from the wall should be around one third of the room height (h).

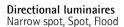
Arrangement: $a = 1/3 \times h$

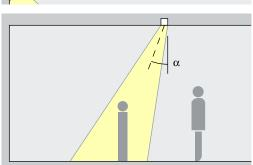


For good longitudinal uniformity, the spacing (d) of Quintessence lens wallwashers may be up to 1.3 times the offset from the wall

Arrangement: $d \le 1.3 \times a$

The optimal wall offset and luminaire spacing for each product are indicated in the wallwasher tables in the catalogue and the product data sheets.





Accentuation

Quintessence directional luminaires accentuate artwork, products and architectural details effectively. The ideal angle of tilt (α) for this is around 30°. The object is modelled without distorting the effect as a result of excessive shadowing. It also prevents shadows cast by the observer.

Arrangement: $\alpha = 30^{\circ}$

Macquarie University, New South Wales. Lighting design: Jadecross Lighting, Sydney. Photography: Jackie Chan, Sydney.



Quintessence round Recessed luminaires



Accessories

000	Junction box		Mounting ring
	Flexible metal conduit	0	Cover ring
g <u>m</u> b	Plaster frame		
d Da	Ultra airtight I.C. box		



Article numbers and planning data: www.erco.com/014091-us

Design and application: www.erco.com/quintessence-round



